Isle of Palms







Isle of Palms

Featuring soft transitional lines and touches of Mid-Century styling, designs in Isle of Palms feature a captivating marriage of sustainably sourced teak with woven elements in a sophisticated light mocha coloration. The woven frames offer textural dimension while grounding the designs with an organic sensibility. Natural teak is finished with a protective sealer to maintain its color, while occasional tables feature beautiful White Agate stone tops with a protective sealer. The look highlights the understated elegance of blending clean lines and diverse materials to create a fresh and modern approach to casual contemporary living.



age 2

Tommy Bahama outdoor Living

The most respected brand in luxury outdoor living blends innovative design with the finest materials and custom finishes to create a look that can transform any outdoor living space.





The thick diameter of woven

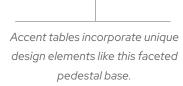
elements highlights the distinctive

twisted strand design.

Table bases feature clean architectural

lines in sustainably sourced teak.

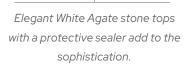
















Woven and teak elements blend seamlessly with plush cushioning for remarkable comfort.

Page 4 Page 5

Given the grand scale of outdoor living spaces today, Tommy Bahama collections are unique in their ability to offer styling diversity, upholstery customization, and unparalleled seating comfort in both dining and occasional settings.

3380-33/CS3380-33 Isle of Palms Sofa and Cushion Set 82.75W x 38.75D x 34H in.

3380-11/CS3380-11 Isle of Palms Occasional Chair and Cushion Set 32.25W x 38.75D x 34H in.

3380-11SW/CS3380-11SW Isle of Palms Occasional Swivel Chair and Cushion Set 32.25W x 38.75D x 34H in.

3380-947 Isle of Palms Rectangular Cocktail Table 54W x 30D x 17H in.

> 3380-955 Isle of Palms Square End Table 23W x 23D x 22.25H in.



The 83-inch sofa design features a woven frame with touches of Mid-Century styling, a three-cushion configuration, contemporary knife-edge welts, and a teak base and legs. On the opposite page, the 23-inch square end table features an architectural base design and White Agate stone top with a protective sealer.



3380-33/CS3380-33 Isle of Palms Sofa and Cushion Set 82.75W x 38.75D x 34H in.

3380-955 Isle of Palms Square End Table 23W x 23D x 22.25H in.



The 54 x 30-inch cocktail table features a striking six-post architectural base design and a White Agate stone top with a protective sealer. On the opposite page, the occasional swivel chair offers motion functionality using a base mechanism elegantly concealed by a custom woven enclosure. Note the plush texture of the custom fabric application.



3380-947 Isle of Palms Rectangular Cocktail Table 54W x 30D x 17H in.

> 3380-11SW/CS3380-11SW Isle of Palms Occasional Swivel Chair and Cushion Set 32.25W x 38.75D x 34H in.



The 16-inch diameter accent table features a contemporary faceted post design on the base and a White Agate stone top with protective sealer. On the opposite page, the stationary occasional chair matches the Mid-Century styling of the sofa.



3380-952 Isle of Palms Accent Table 16W x 16D x 22H in. 3380-22/CS3380-22 Isle of Palms Love Seat and Cushion Set 57.75W x 38.75D x 34H in.

3380-10 /CS3380-10 Isle of Palms Lounge Chair and Cushion Set 29W x 37.75D x 34H in. 3380-11/CS3380-11 Isle of Palms Occasional Chair and Cushion Set 32.25W x 38.75D x 34H in.



This setting suggests a seating configuration for smaller or more intimate outdoor settings using the love seat, lounge chair, and an ottoman as a cocktail table for additional seating.

3380-10 /CS3380-10 Isle of Palms Lounge Chair and Cushion Set 29W x 37.75D x 34H in.

3380-22/CS3380-22 Isle of Palms Love Seat and Cushion Set 57.75W x 38.75D x 34H in.

3380-44/CS3380-44 Isle of Palms Ottoman and Cushion 26.5W x 26.5D x 11.25H in.

3380-955 Isle of Palms Square End Table 23W x 23D x 22.25H in.

> 3380-952 Isle of Palms Accent Table 16W x 16D x 22H in.



The 57-inch love seat features a two-cushion seating configuration, contemporary knife-edge welts, a woven frame, and a teak base and legs. On the opposite page, the lounge chair offers a striking architectural base design, a concave woven back, and ultra plush cushioning for exceptional seating comfort.



3380-22/CS3380-22 Isle of Palms Love Seat and Cushion Set 57.75W x 38.75D x 34H in.

3380-955 Isle of Palms Square End Table 23W x 23D x 22.25H in.



3380-10 / CS3380-10 Isle of Palms Lounge Chair and Cushion Set 29W x 37.75D x 34H in.

Isle of Palms

Accent Table

16W x 16D x 22H in.

3380-44/CS3380-44 Isle of Palms Ottoman and Cushion 26.5W x 26.5D x 11.25H in.

Page 16 Page 17


Shown below is the occasional chair paired with the matching ottoman for those who like to stretch out. For those looking to stretch and recline, the chaise lounge on the opposite page offers a six-position back rest and seamed one-piece knife edge seat cushion. Comfort indeed.



3380-11/CS3380-11 Isle of Palms Occasional Chair and Cushion Set 32.25W x 38.75D x 34H in.

3380-44/CS3380-44 Isle of Palms Ottoman and Cushion 26.5W x 26.5D x 11.25H in. 3380-75/CS3380-75 Isle of Palms Chaise Lounge and Cushion 28.5W x 81.5D x 37.5H in.

> 3380-952 Isle of Palms Accent Table 16W x 16D x 22H in.



The 91-inch rectangular dining table features a plank top design with mitered border around the perimeter and a pass-through in the middle to accommodate an umbrella.

A decorative aluminum insert with a TB monogram is included to conceal the pass-thru when an umbrella is not in use. Note that the dining chairs are offered as stationary or swivel.



3380-877 Isle of Palms Rectangular Dining Table 90.5W x 44D x 29H in.

3380-13SW /CS3380-13SW Isle of Palms Swivel Dining Arm Chair and Cushion 24.5W x 25.75D x 35.5H in.

> 3380-13 /CS3380-13 Isle of Palms Dining Arm Chair and Cushion 24.5W x 25.75D x 35.5H in.



The 60-inch round dining table features a four-way diamond pattern on the top with a pass-through to accommodate an umbrella. A decorative aluminum insert with a TB monogram is included to conceal the pass-thru when an umbrella is not in use. A cross stretcher in the table base is also designed to provide additional bracing for the umbrella.



3380-870TT Isle of Palms Round Dining Table Top 60W x 60D x 1.5H in.

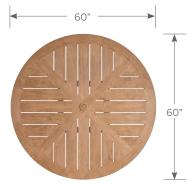
3380-870TB Isle of Palms Round Dining Table Base 26.5W x 26.5D x 27.5H in. 3380-13SW /CS3380-13SW Isle of Palms Swivel Dining Arm Chair and Cushion 24.5W x 25.75D x 35.5H in. 3380-13 / CS3380-13 Isle of Palms Dining Arm Chair and Cushion 24.5W x 25.75D x 35.5H in.



DINING TABLE TOP CONFIGURATIONS



3380-877 Isle of Palms Rectangular Dining Table Top 90.5W x 44D x 1.5H in.



3380-870TT Isle of Palms Round Dining Table Top 60 diameter x 1.5H in.



ACCENT PILLOWS

Since most like to customize the size and configuration of their accent pillows, upholstered seating in Isle of Palms does not include standard accent pillows. Seven different sizes and shapes of pillows are available. They may be specified with standard 1/4 inch welt, larger 1/2 inch welt or without welt. All pillows feature 100% all-weather fiber in a water-resistant ticking that is thermally sealed to deter water penetration.



18 x 18" welted: #8881-18 non-welted: #8881-17



20 x 20" welted: #8881-20 non-welted: #8881-19



22 x 22" welted: #8881-22 non-welted: #8881-21



24 x 24" welted: #8881-24 non-welted: #8881-25



24 x 12" welted: #8881-12 non-welted: #8881-13



26 x 12" welted: #8881-26 non-welted: #8881-27



28 x 12" welted: #8881-28 non-welted: #8881-29

UPHOLSTERY

Numerous trim options are available on accent pillows, including contrast welts in any fabric as well as decorative cords, fringes and tape treatments. Please see the Tommy Bahama Outdoor Living price list for details.

VISUAL INDEX UPHOLSTERY



3380-10 /CS3380-10
Isle of Palms Lounge Chair
and Cushion Set
29W x 37.75D x 34H in.
Arm: 24.75H in. Seat: 18.5H in.
Inside: 25W x 23.5D in.
Shown in 7107-11 Gr. C, additional one
18" Weltless Throw Pillow in 7747-11 Gr. D
Shown on Front Cover and pages 12, 14 and 17



3380-11/CS3380-11 Isle of Palms Occasional Chair and Cushion Set 32.25W x 38.75D x 34H in. Arm: 24.25H in. Seat: 18H in. Inside: 24.25W x 23.5D in. Shown in 7724-11 Gr. E Shown on pages 6, 13 and 18





3380-11SW/CS3380-11SW Isle of Palms Occasional Swivel Chair and Cushion Set 32.25W x 38.75D x 34H in. Arm: 24.5H in. Seat: 18H in. Inside: 24.25W x 23.5D in. Shown in 7747-11 Gr. D Shown on page 11

Shown in 7764-11 Gr. E Shown on page 7



3380-22/CS3380-22 Isle of Palms Love Seat and Cushion Set 57.75W x 38.75D x 34H in. Arm: 24.5H in. Seat: 18H in. Inside: 49.75W x 23.5D in. Shown in 7698-11 Gr. C, additional one 24 x 12" Weltless Kidney Pillow in 7746-11 Gr. C Shown on pages 12, 15, 16 and 17





Throw Pillows in 7764-11 Gr. E Shown on pages 6, 7 and 8



3380-44/CS3380-44 Isle of Palms Ottoman and Cushion 26.5W x 26.5D x 11.25H in. Seat: 17H in. Shown in 7107-11 Gr. C Shown on pages 15 and 17

Shown in 7724-11 Gr. E Shown on page 18



3380-75/CS3380-75 Isle of Palms Chaise Lounge and Cushion 28.5W x 81.5D x 37.5H in. Seat: 16.5H in. Inside: 28.5W x 50D in. Shown in 7312-11 Gr. C Shown on page 19

Page 24 Page 25

DINING



3380-870TT

Isle of Palms

3380-870TB

Isle of Palms

3380-877

Isle of Palms

Rectangular Dining Table

Shown on pages 2, 3, 20 and 21

90.5W x 44D x 29H in.

60W x 60D x 1.5H in.

Round Dining Table Top

Round Dining Table Base

Shown on pages 22, 23 and Back Cover

26.5W x 26.5D x 27.5H in.

3380-13 /CS3380-13 Isle of Palms Dining Arm Chair and Cushion

24.5W x 25.75D x 35.5H in. Arm: 25H in. Seat: 19H in. Inside: 21.5W x 20.25D in. Shown in 7197-16 Gr. C Shown on pages 2, 3, 20 and 21

Shown in 7748-11 Gr. B Shown on pages 5, 22, 23 and Back Cover



3380-13SW /CS3380-13SW
Isle of Palms Swivel Dining Arm Chair and Cushion
24.5W x 25.75D x 35.5H in.
Arm: 25H in. Seat: 19H in.

Inside: 21.5W x 20.25D in. Shown in 7197-16 Gr. C Shown on pages 20 and 21

OCCASIONAL





3380-947 Isle of Palms Rectangular Cocktail Table 54W x 30D x 17H in. Shown on pages 6, 7 and 10





3380-952 Isle of Palms Accent Table 16W x 16D x 22H in. Shown on pages 4, 12, 15, 17 and 19

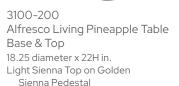




3380-955 Isle of Palms Square End Table 23W x 23D x 22.25H in. Shown on pages 4, 6, 7, 9, 14 and 16

ALFRESCO LIVING







3100-202 Alfresco Living Pineapple Table Base & Top 18.25 diameter x 22H in. Weathered driftwood top on a charcoal gray pedestal



3100-203ST Alfresco Living Petrified Wood Top 15-22 diameter x 2.5H in. Shape Varies from Round to Elliptical

3100-203TB Alfresco Living Metal Table Base 20.5W x 20.5D x 18H in.



3100-610 Tommy Bahama Signature Umbrella 11 ft. diameter x 8 ft. 9 in. H in.

Pole type and color:
2 inch, one piece wooden pole
Fabric number and color:

7404-15, canvas; dark brown logo Umbrella canopy is 11-feet diameter and double wind vented. Canopy has two silk screened

Tommy Bahama logos (shown above) and one color ink as noted.



3100-35CUB Tommy Bahama Cast Aluminum Umbrella Base 18 diameter x 21H in.

3100-UBWT
Extra Ballast Weight
30 pounds; not shown
The extra ballast weight is for stability against winds, but is not required for use with umbrella stand.

PERFORMANCE FABRICS

The Tommy Bahama Outdoor Living program includes fabrics and trims from industry leaders in performance technology. A "performance fabric" is one with the following attributes:

- Fibers that are solution-dyed to the core, rather than simply on the surface
- Colorfast dyes that are highly resistant to fading from UV exposure
- Fibers that are inherently resistant to mold and mildew
- An extremely tight weave to withstand the wind and elements
- A durable finish for superior stain and water resistance

The Tommy Bahama Outdoor Living program is unique in the industry for its wide-ranging assortment of exceptional performance fabrics and correlating trims, offering the ability to customize upholstery whose impeccable tailoring, seating comfort and designer looks are equally at home, indoors or out.

WEATHERGUARD[™] UPHOLSTERY CUSHIONS

The exclusive Tommy Bahama Outdoor Living WeatherGuard™ cushion is engineered to be highly water resistant, mildew resistant and anti-microbial, while offering the most ultra-comfortable seating in the industry. In fact, the comfort is superior to the cushioning on the finest indoor upholstery. The unique construction consists of (4) distinct layers.

- The inner core is 1.8 lb. density, high-resiliency foam that provides unparalleled support, functioning like a box spring in premium bedding. It is both mold and mildew resistant.
- The second layer is soft-cell foam, designed to provide a relaxed but supportive seat, like a plush mattress.
- The third layer is spun polyester fiber, which is inherently anti-microbial and functions like a pillow-top, offering down-like comfort and a luxurious "crown" to the cushion.

 The fourth layer is a wrapping of water resistant non-woven ticking is thermally sealed to prevent water penetration into the layers below.

Seating comfort is one hallmark of the Tommy Bahama Outdoor Living program. The exclusive WeatherGuard™ cushion is your assurance that the quality, look and longevity of the cushioning will match its unsurpassed comfort.

CARE AND MAINTENANCE & WARRANTY INFORMATION

Please see your authorized Tommy Bahama Outdoor Living dealer, or visit our website at www.tommybahamaoutdoorliving.com

NOTE TO FURNITURE RETAILER:

Possession of this catalog does not necessarily constitute authority to purchase and the furnishing of this catalog does not constitute an offer by the Company to sell any of the items contained herein. Lexington Home Brands reserves the right to alter specifications or discontinue items at any time without advance notice. All price lists and catalogs remain the property of LHB, and may not be copied or in any way duplicated without the express written consent of LHB, and must be returned, or made available, without cost, to LHB promptly should our relationship be terminated by either party. Failure to observe this restriction may result in the termination of LHB's relationship with the dealer or legal action or both.


CONSTRUCTION NOTE:

In order to provide our customers with the best possible quality and/or value, this collection includes items or components produced outside the United States. All Lexington furniture is produced to Lexington design and material specifications and crafted to meet the highest quality standards.

Copyright©2025 RRD-5M-3/25

Page 26 Page 27

Isle of Palms



Tommy Bahama outdoor living

To purchase a Tommy Bahama Outdoor Living
Isle of Palm catalog, or locate a retailer in your area,
call 336.474.5444 or visit tommybahamaoutdoorliving.com.